

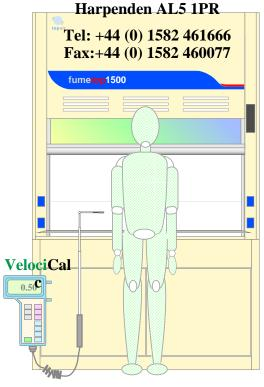
# ASHRAE-110 Type-Test Report for 1.5m Wide Bench-Type fumetop1500 FH-150-PP Fume Hood of TopAir, USA

*Ref: ANSI/ASHRAE 110-1995* 

by

Dr A F Bicen

Invent UK Ltd 85 Southdown Road



Tested by: Dr A F Bicen
Date of Tests: 28th June - 1st July 2011

INV/ASHRAE110/567-A

Issue Date: 23rd April 2013



#### 1. INTRODUCTION

ANSI/ASHRAE 110-1995 type tests carried out for 1.5m wide bench-type fumetop1500 FH-150-PP fume hood of TopAir, USA are reported. The detailed information on test methods and procedures can be found in reference 1.

#### 2. DESCRIPTION OF FUME HOOD

The fume hood tested was 1.5m wide bench-type designed & built by TopAir, USA. The sash opening width was 1310mm and the test height 500mm from the bottom cill airfoil. Other geometric details of the hood are shown in Figure 1.

#### 3. DESCRIPTION OF TEST ROOM FACILITIES

The tests were carried out in Statitech's test room which was at least 7.0m long, 6.0m wide and 4.0m high. The tests facilities include a variable-volume extract air system to adjust the extract volume flow rate to the required value. The make-up air was brought in through the perforated wall/ceiling tiles opposite the tested unit so as to allow a test room pressure in the range of typically -1Pa to -3Pa. The test room differential pressure, temperature, relative humidity and velocity during tests were:

Room differential pressure: -2Pa

Room air temperature: 25°C - 27°C

Room air relative humidity: 50%

Room air velocity: much less than 0.1 m/s

#### 4. VELOCITY TESTS

Velocity tests were performed with the sash set at 500mm from the bottom cill airfoil. The velocity type-test grid for the test opening is shown in Figure 2 which also shows the velocity test results.

## 5 FLOW VISUALISATION TESTS

#### 5.1 Local Visualisation (Low Volume Smoke) Tests

The following observations were made:

Along the opening edge = GOOD

Top LHS corner = GOOD

Top RHS corner = GOOD

Bottom LHS corner = GOOD

Bottom RHS corner = GOOD

#### 5.2 Large Volume Smoke Test

The entry flow to the hood is good. The internal smoke clears within less than 30 sec.

#### 6 CONTAINMENT TESTS

#### 6.1 Static Sash Tests

The containment tests were performed for the same opening as in the velocity tests. Figure 3 shows the positioning of the containment test system with respect to the test opening. Figure 3 also summarises the containment results and show that the fume hood containment performance is very good.

#### 6.2 Probe Traversing Tests at Static Sash Openings

Traversing of the sampling probe along the edges of the test opening resulted in SF6 levels less than 0.010ppm.



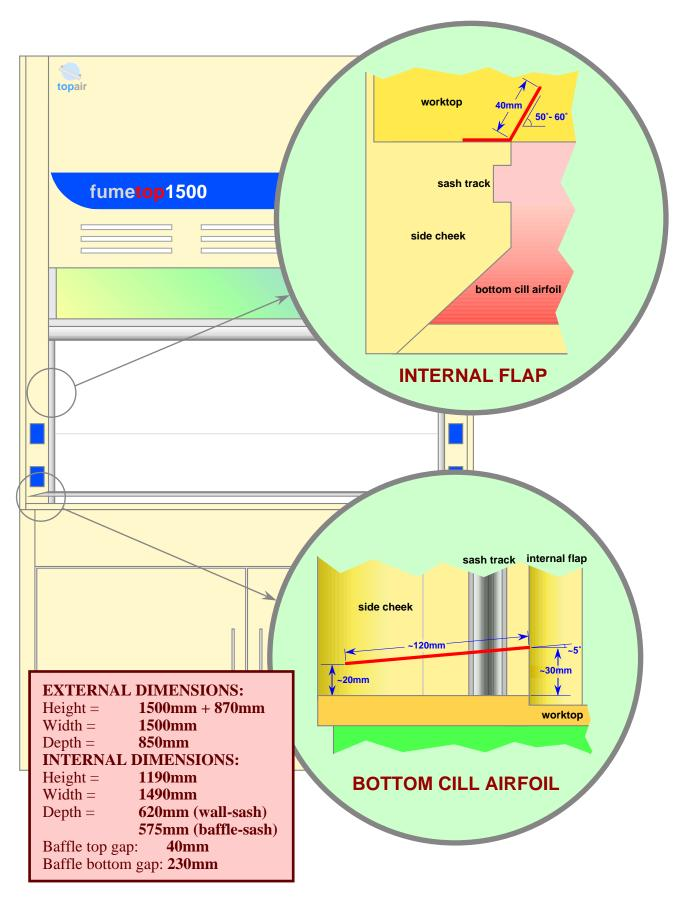
#### **REFERENCES**

1. **ANSI/ASHRAE 110-1995**, ASHRAE Guideline, Method of Testing Performance of Laboratory Fume Hoods, 1995.

## List of instrumentation used during tests:

- 1. Miran 203 infrared gas analyser SN: 8278 (containment tests)
- 2. VelociCalc 9545-A SN: 0713014 (velocity tests)
- 3. Drager Flow Check tracer smoke generator (*smoke visualisation*)





**Figure 1** Geometric features of 1.5m wide bench-type fumetop1500 FH-150-PP fume hood of TopAir.



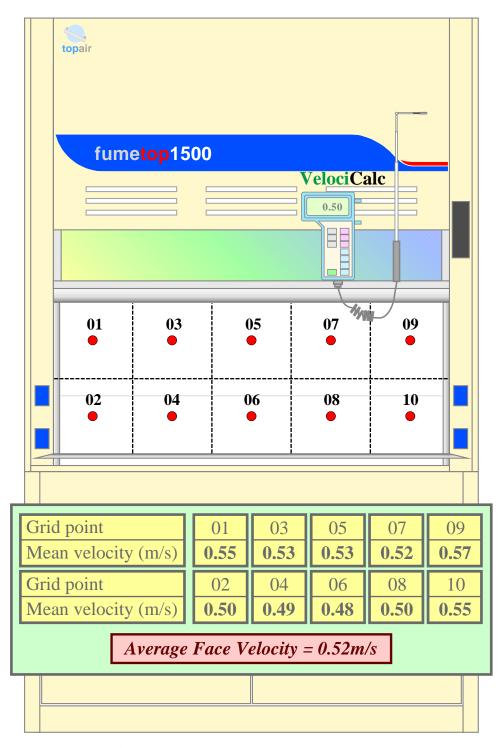
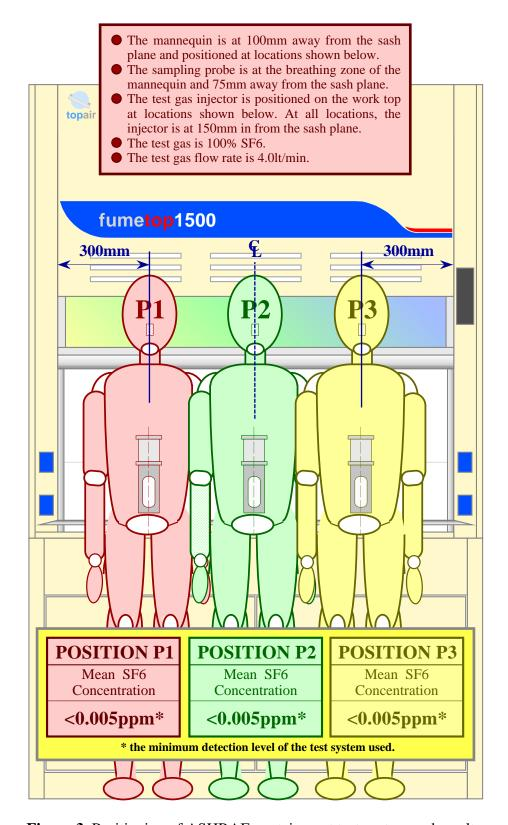


Figure 2 Velocity type-test grid and results.





**Figure 3** Positioning of ASHRAE containment test system and results.



**ANSI/ASHRAE 110-1995** 

# **CERTIFICATE OF TYPE TESTING IN ACCORDANCE WITH ASHRAE 110-1995**

CERTIFICATE & REPORT NO: INV/ASHRAE110/567-A **ISSUE DATE: 23rd April 2013** 

**Fume Hood Type:** 

fumetop1500

FH-150-PP bench type

**External Dimensions:** 

Height =2370mm

(1500mm + 870mm)

Width =1500mm Depth =850mm **Internal Dimensions:** 

 Height =
 1190mm

 Width =
 1490mm

 Depth =
 620mm (wall-sash)

575mm (baffle-sash)

Baffle Gap Dimensions: Top gap: 40mm Bottom gap: 230mm

**Fume Hood Manufacturer:** 

TopAir USA

3182 Monterey Drive

Merrick NY 11566

USA



**Fume Hood Flow:** 

Test opening width: 1310mm Test opening height: 500mm **Face velocity:** 0.52m/s

This is to certify that the fume hood described above has been typetested in accordance with ASHRAE 110-1995 and resulted in performance characteristics given in the corresponding test report.

Tested and Certified by: Dr A F Bicen

Invent UK Ltd, 85 Southdown Road, Harpenden, Herts AL5 1PR Tel: 01582 461666 : Fax: 01582 460077 : E-mail: info@invent-uk.com

